# Variation in End of Life Services: Is it the Providers or the Patients?

Amber E. Barnato, MD, MPH, MS Associate Professor of Medicine University of Pittsburgh 17<sup>th</sup> Princeton Conference May 19, 2010





# Are Regional Variations in End-of-Life Care Intensity Explained by Patient Preferences?

A Study of the US Medicare Population

Amber E. Barnato, MD, MPH, MS,\* M. Brooke Herndon, MD,† Denise L. Anthony, PhD,‡ Patricia M. Gallagher, PhD,§ Jonathan S. Skinner, PhD,¶ Julie P. W. Bynum, MD, MS,¶ and Elliott S. Fisher, MD, MPH¶

#### ORIGINAL ARTICLES

# Racial and Ethnic Differences in Preferences for End-of-Life Treatment

Amber E. Barnato, MD, MPH, MS<sup>1</sup>, Denise L. Anthony, PhD<sup>2</sup>, Jonathan Skinner, PhD<sup>3</sup>, Patricia M. Gallagher, PhD<sup>4</sup>, and Elliott S. Fisher, MD, MPH<sup>3,5</sup>

### Funding

- NIH (NINR, NCI, NIA)
- Kornfield Program in Bioethics and Health Care (Greenwall Foundation)
- Jewish Healthcare Foundation
- Samuel and Emma Winters Foundation
- University of Pittsburgh

IONTHS TO LIVE

#### Weighing Medical Costs of End-of-Life Care



Ann Johansson for The New York Times

Ir. Tamara Horwich with Salah Putrus, right, and his brother-in-law, Fouad Abdulla. A change of drugs helped Mr. Putrus void a heart transplant.

#### y REED ABELSON

ublished: December 22, 2009

LOS ANGELES — The <u>Ronald Reagan U.C.L.A.</u> Medical Center, one of the nation's most highly regarded academic <u>hospitals</u>, has earned a eputation as a place where doctors will go to virtually any length and expense to try to save a patient's life.

#### Months to Live

Excellence or Excess?
This series is examining the

"If you come into this hospital, we're not going to let you die," said Dr. David T. Feinberg, the hospital



TWITTER

COMMENTS

E-MAIL

SEND TO PHONE

A PRINT

**=** -----

#### Tara Parker-Pope on Health

#### Questions About Cellphones and Brain Tumors May 18, 2010, 7:03 AM

#### Time to Review Workplace Reviews?

May 17, 2010

#### Words of Comfort After a Loss

May 17, 2010

#### Caffeine on the Night Shift

May 17, 2010

#### When Salad Meets Sandwich

May 14, 2010

#### Get New York Today by E-Mail



Sign up to receive the best local offerings from NYTimes.com, every weekday. See Sample barnatoae@upmc.edu Sign Up Change E-mail Address | Privacy Policy

#### Ads by Google

what's this?

#### Pittsburgh Hospice Care

Call Us Today To Get Compassionate End Of Life Care & Family Services.

www.HarmonyHospice.com

#### Microfiber Solutions

Microfiber cleaning solutions for hospitals and healthcare!

#### MBA in Healthcare

Prestigious Healthcare MBA degree from George Washington University.

MBAhc.info/Healthcare-MBA

#### Country Meadows At Home

Quality Personal Care Services In The Comfort of Your Home www.countrymeadows.com/athome

#### Physicians Adore our EHR

Online, Easy to Use and Free, Start Charting in Five Minutes.



#### How to Cut Health-Care Costs: Less Care, More Data

Subscribe to TIME Magazine for just \$1.99

MICHAEL GRUNWALD Tuesday, Jun. 23, 2009

#### Related

hotos



leveland's Smarter pproach to Health

#### tories

Can Health Co-Ops Do the Job of a Public Plan?

Kennedy's Absence Felt on Health-Care Reform

The Five Big Health-Care Dilemmas

#### lore Related

Soaring Costs. Not Universal Coverage, Drive Health-Care Debate

China's New Healthcare Could Cover Millions



#### **ENLARGE PHOTO+**

Outside the Mayo Clinic's Gonda building in Rochester, Minn

Raoul Benavides for TIME



46 tweets

166

Submit to digg 0

hore one dee replied

Ezekiel Emanuel got a memorable introduction to our haphazard health-care system on his first visit to a cancer ward as a medical student. The white coats were ordering a transfusion for a teenage girl, and since shyness does not run in his family - brother Rahm is President Obama's famously foulmouthed chief of staff, brother Ari a similarly silence-deficient Hollywood agent - he interrupted to ask why. Because she had Hodgkin's disease and her platelets were below 20,000, the team explained. Emanuel still had questions: Was there evidence for that protocol? Don't some hospitals wait

until 10,000? Why 20,000? Because that's what we do

#### Most Popular »

Full List »

MOST READ

MOST EMAILED

- 1. Why Can't We Sleep?
- 2. Are Marriage Statistics Divorced from Reality?
- 3. White Dog Rising: Moonshine's Moment
- 4. Primary Tuesday: Sending the Bums the Right Message
- 5. Cell Phones and Cancer: A Study's Muddled Findings
- 6. Are the Bible's Stories True? Archaeology's
- 7. Some Success in the Gulf and Trouble in Washington
- Box Office: Iron Man Outmuscles Robin Hood
- Study: A Link Between Pesticides and ADHD
- 10. A Last Mission for the Shuttle Atlantis

#### More News from Our Partners



- What's at stake in tonight's primaries
- Allegations about Blumenthal rock Senate race
- Russia, China agree on Iran sanctions, Clinton says

#### HuffingtonPost

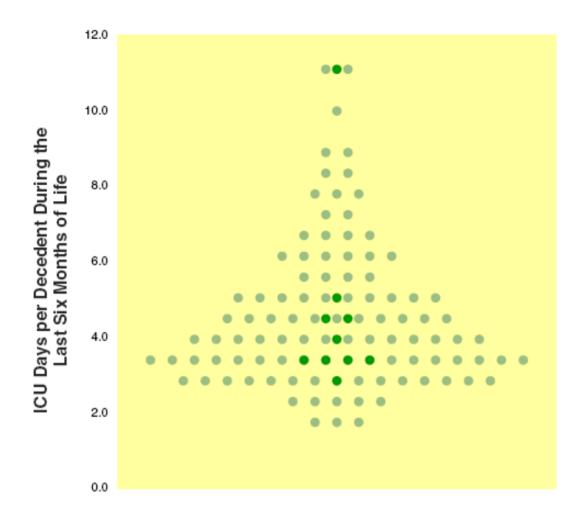
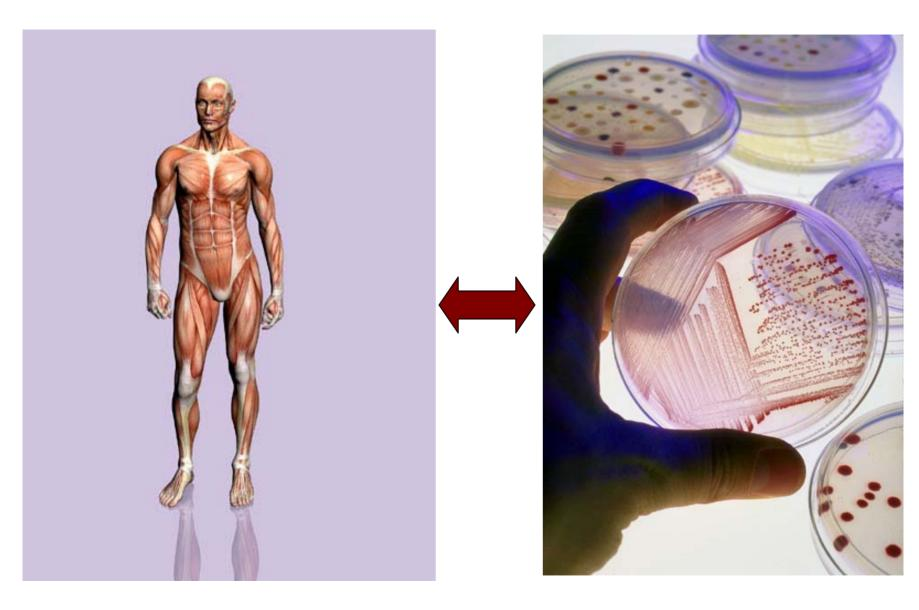


Figure 3.2. Average Number of Days in ICU per Decedent During the Last Six Months of Life Among Medicare Part A and B Decedents (1999-2003) Who Received Most of Their Inpatient Care at a COTH Academic Medical Center



In vivo In vitro



In *vivo* In *vitro* 

## Study Sites

	Lower intensity	Higher intensity	
EOL cohort <sup>†</sup>			
ICU days L6M (high; int), d	2.9; 0.5	4.8; 6.9	
Deaths with ICU, %	23.3	37.9	
Terminal admissions <sup>‡</sup>			
ICU, %	50.6	74.0	
ICU LOS (mean; median), d	4.0; 1	10.1; 3	
Mechanical ventilation, %	34.1	44.8	
Hemodialysis, %	10.4	14.4	
Tracheostomy, %	1.9	10.6	
Gastrostomy, %	1.4	3.1	

<sup>†</sup>Dartmouth Atlas (2001-2005); ‡Calculations from EOL cohort (2003-2007)



# "In vivo" study - participation

	Lower intensity	Higher intensity
Site visit	September 2008	January 2009
Beds (ICU)	550 (60)	425 (108)
ICU	16 beds, Med-surg	24 beds, Medical
Staff		
Shadowed CCM attendings	4	4
Surveyed	144 (62%)	43 (32%)
Interviewed	26	28
Patients		
Observed	83	73
Eligible patients	15 (19%)	19 (26%)
Surveyed	9 (60%)	8 (42%)
Interviewed	5 (33%)	5 (26%)

# "In vivo" study - results

	Lower intensity	Higher intensity
Patients		
Case-Mix	Few chronically medically ill elders	Many chronically medically ill elders
Cultural	Few attributions; culture- specific solutions	Many attributions (e.g., Persians, referral pop'n)
Providers		
Attendings	Intensivists	Pulmonary specialists
Relationships	Unusually collegial	Conflict and tension
Goals of treatment	Time-limited trials (LSTs as "bridge" to something). The end gets discussed in the beginning.	Open-ended. The "end" only gets discussed when there's nothing left to offer,

## "In vivo" study - results

	Lower intensity	Higher intensity
Providers (con't)		
"Futile" treatment	Rare: "nipped in the bud"	Common: cases drawn out and conflict emerges
Sunk costs	n/a	Continued treatment rationalized by prior heavy investment (e.g., tx) – spillover effect
Locus of control	High self efficacy (included in policy)	Low self-efficacy – eternalize control to families and consultants
Palliative care	Mature at institution; CCM competency	New (nb. ethics consultations active)
Clinical behavior	Parsimony; evidence-based Focus on forest	Unrestrained; anecdote Focus on trees

# "In vivo" study - results

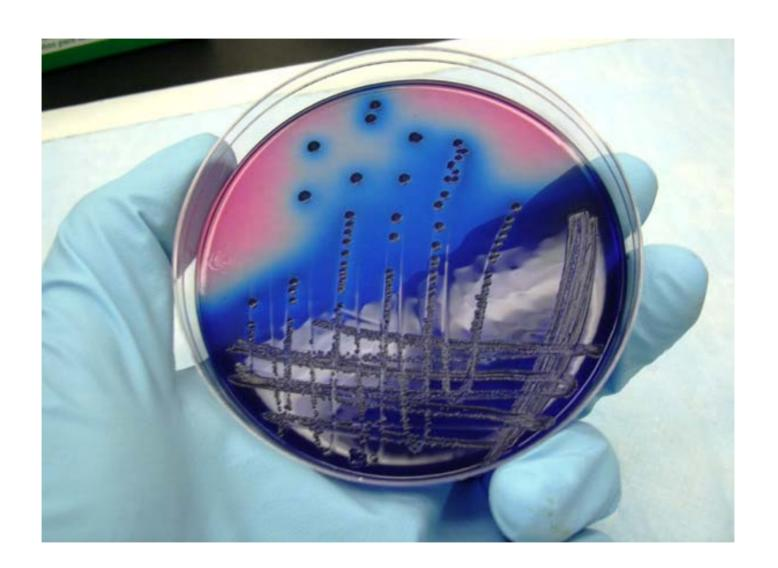
	Lower intensity	Higher intensity
Providers (con't)		
Protocols	No early tracheostomy Withdrawal of LST protocol	Early tracheostomy
Rounds	Teaching	Work
Housestaff	Independent	Dependent
Attendings	Home grown	Mix
Organization		
Hierarchy	Horizontal	Vertical
Incentives	To staff (includes housestaff, not attendings)	To leadership
Motivation	Self-preservation in difficult environment	Status as the "best"

### Which came first?

"There's a lot of interest in decision making at the end of life...a lot of attention to engaging patients in thinking about whether aggressive care is the right way to go." (attending physician [lower])

"When you're in an environment where it's also very common to follow a very aggressive mode, a lot of patients will be swept up into that and begin to believe that that's their goal as well." (attending physician [higher])



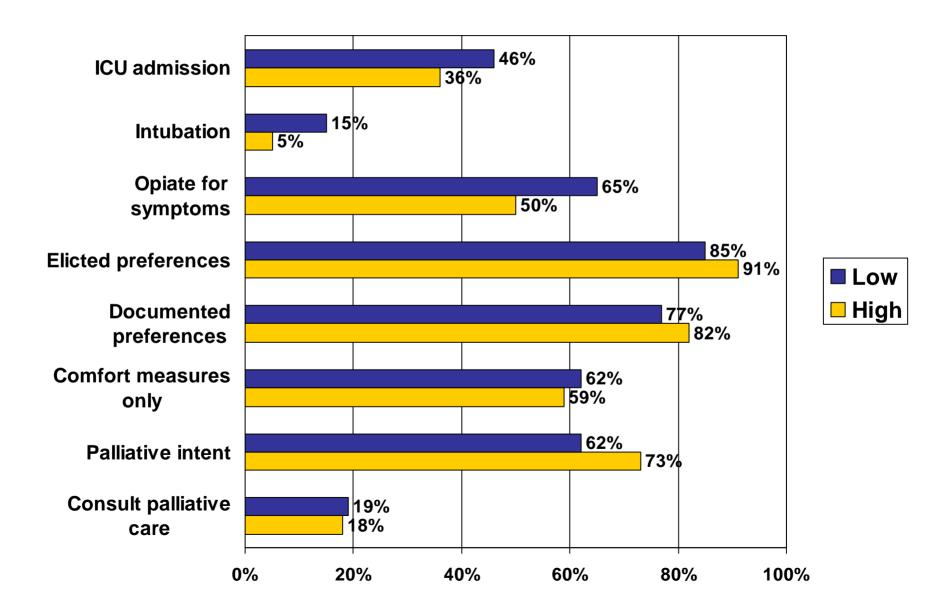




### "In vitro" simulation - participation

	Lower intensity (N=26)	Higher intensity (N=22)
Age, μ (SD), y	37.3 (7.6)	38.8 (9.4)
Male, n/N (%)	15/26 (58%)	16/22 (73%)
Race, n/N (%) Non-Hispanic white Hispanic white Asian  Role, n/N (%) Emergency Hospitalist Critical care	18/26 (69%) 0/26 (0%) 8/26 (31%) 4/26 (15%) 9/26 (35%) 13/26 (50%)	10/22 (45%) 2/22 (9%) 10/22 (45%) 5/22 (23%) 11/22 (50%) 6/22 (27%)
Years since graduation, μ (SD)	8.9 (5.9)	11.7 (9.1)
Years at current institution, μ (SD)	6.3 (5.0)	8.9 (7.4)
Months on service annually, μ (SD)	6.3 (3.9)	7.8 (3.1)

### "In vitro" simulation - results





### Conclusions

- Variations in the maturity of hospital-based resources and policies, the use of explicit treatment goals, and CCM physician selfefficacy for making LST decisions may contribute to the observed variation in end-of-life treatment intensity observed between these 2 hospitals.
- The decisions of hospital-based providers when faced with an otherwise identical patient are unlikely to contribute to the observed variation in end-of-life ICU use in the 2 hospitals. This suggests that patient, environment, and institutional mechanisms underlie these differences.

### Collaborators

- Judith A. Tate, RN, MSN
- Keri L. Rodriguez, PhD
- Courtney L. Sperlazza, MPH
- Susan L. Zickmund, PhD
- Robert M. Arnold, MD
- Deepika Mohan, MD, MPH
- Rondall K. Lane, MD, MPH
- Yue Ming Huang, EdD, MHS
- Derek C. Angus, MD, MPH
- Judith R. Lave, PhD